

2024 Third Quarter Earnings Conference

Nov 07,2024




- Company profile
- Applications
- 3Q2024 Financial Results

• Q&A



Company profile





GOODSKY GOOD SKY ELECTRIC CO., LTD.

Corporate Products

ECE Brand / Goodsky Brand for mechanical relay



Corporate Products

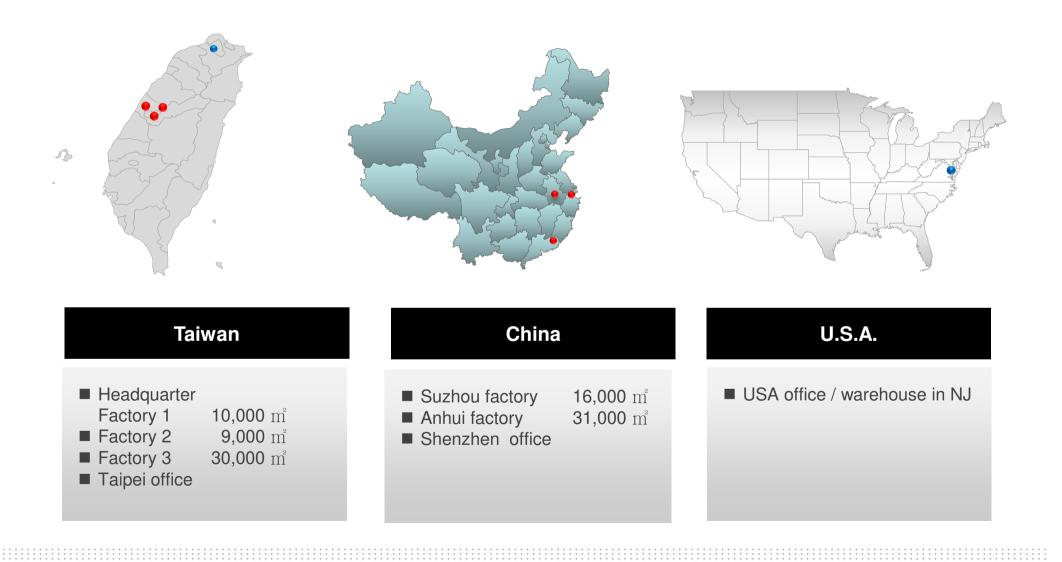
ECE Brand / NEOCENE Brand for stepping motor





Our Location

■ Floor space





Applications



Industrial Control / Instrument Equipment

Programmable Logic Controller / CNC controller



Industrial Control / Instrument Equipment

• Industrial PC(Human Machine Interface) / POS system



CEFIndustrial Control / Instrument Equipment

Robot Control / Robot Arm



Consumer Electronic and Household Electronic

Smart HVAC System



Consumer Electronic and Household Electronic

Ktichen Appliance / Home Appliance Electronic





Driving Recorder & Navigation




Automotive Electronic Industry

Automobile safety / In-car Entertainment




Lead Frame of Semiconductors for Discrete Devices / Integrated Circuit

applications include signals, voltage regulation, voltage amplification, switch, and other functions.



Heat Spreader for BGA

 We have developed various types of heat spreaders upon various specifications required by market needs. We can also provide high precision heat spreaders with various plating layers to respond to different requirements of surface treatments.



Stepping motor

 application in Printer, Scanner, Multifunction printer, Label printer and Receipt printer.





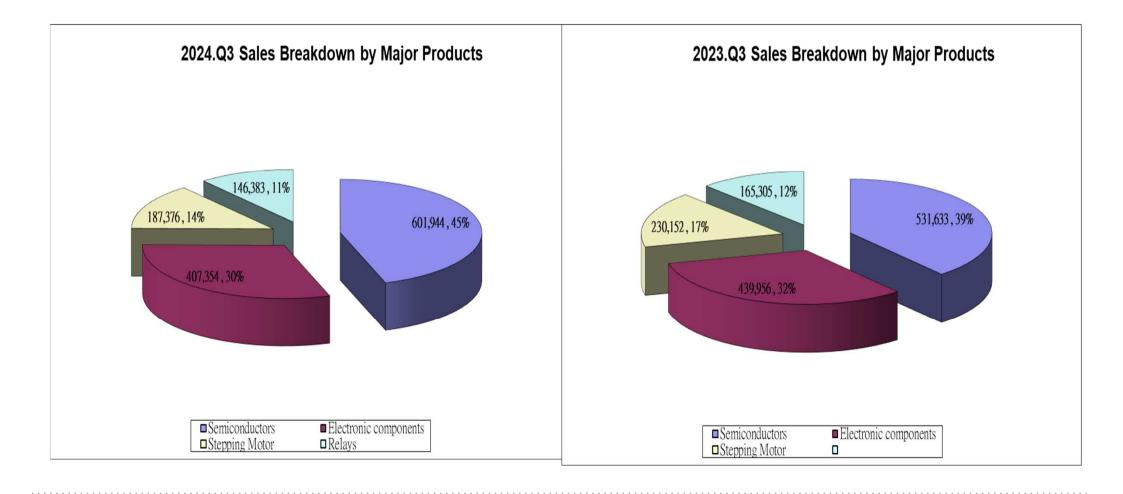
3Q2024 Financial Results



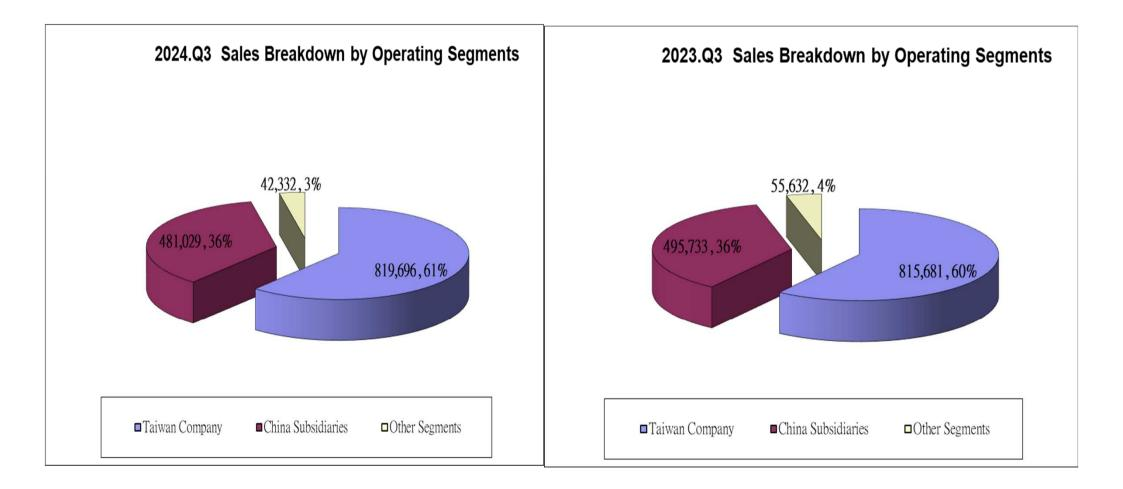


	EXCEL	CELL ELECTE	RONIC CO., LTD			
	Consolidated State	ements of Con	nprehensive Income	-YoY		
					unit:N	IT thousands
Item	2024 Jan~Nov	%	2023 Jan~Nov	%	Change AMT	Change %
Net Operating Revenues	1,343,057	100.00	1,367,046	100.00	(23,989)	(2)
Cost of Good Sold	1,157,717	86.20	1,171,776	85.72	(14,059)	(1)
Gross Profit	185,340	13.80	195,270	14.28	(9,930)	(5)
Operating Expenses	223,943	16.67	217,694	15.92	6,249	3
Operating Income	(38,603)	(2.87)	(22,424)	(1.64)	(16,179)	72
Net Non-Operating Income and Expenses	71,985	5.36	74,389	5.44	(2,404)	(3)
Net Income before Tax	33,382	2.49	51,965	3.80	(18,583)	(36)
Income Tax Expense	(19,418)	(1.45)	(3,867)	(0.28)	(15,551)	402
Net Income	52,800	3.93	55,832	4.08	(3,032)	(5)
Net Income Attributable to the Stockholders of the Parent	51,507		54,171		(2,664)	(5)
EPS(NTD)	0.47		0.50			

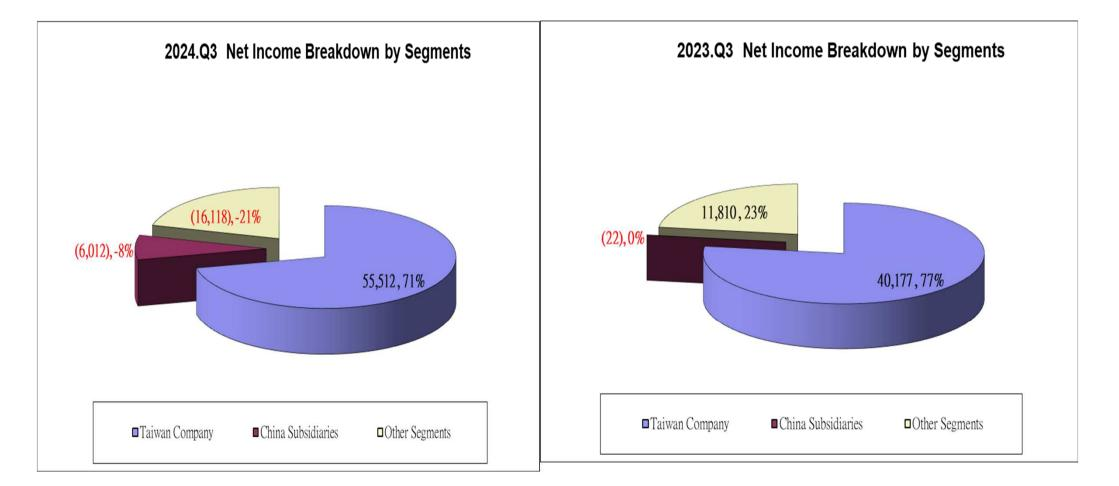




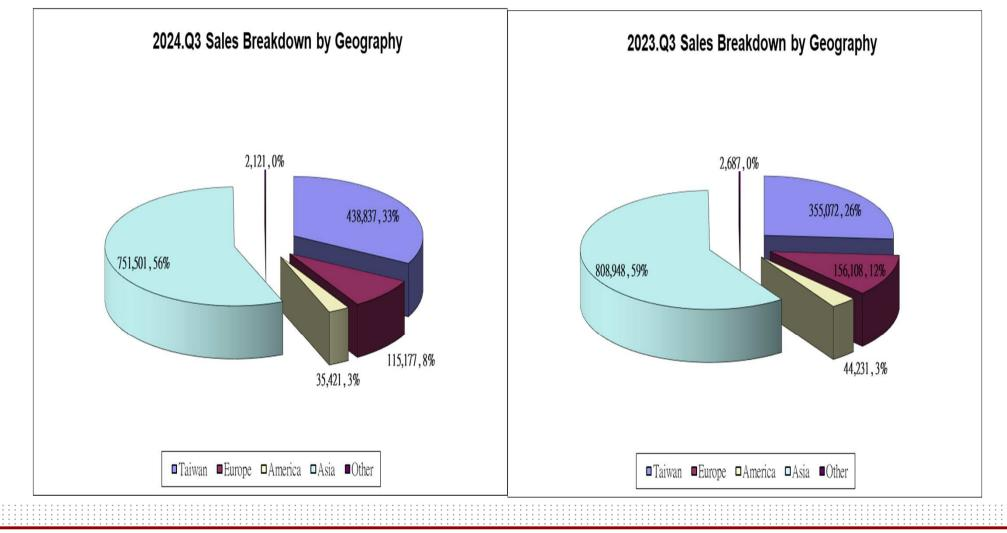




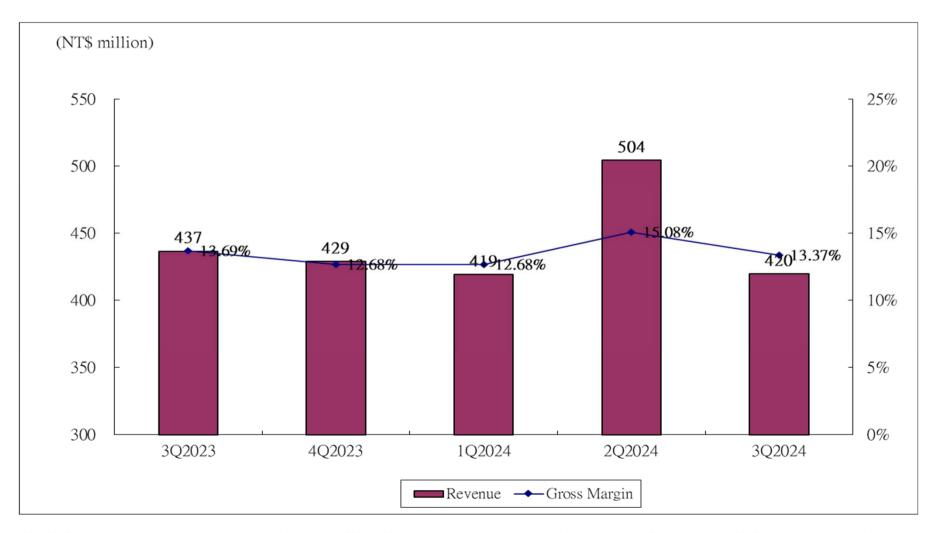




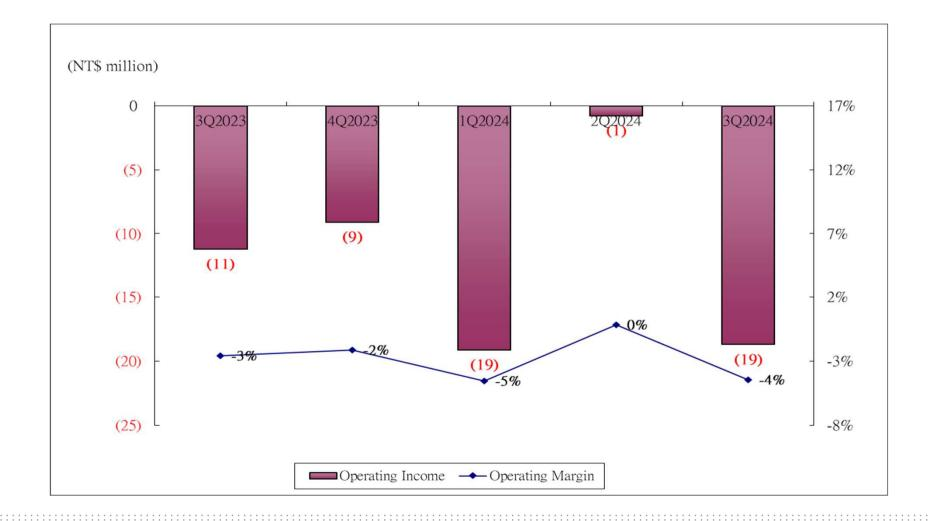




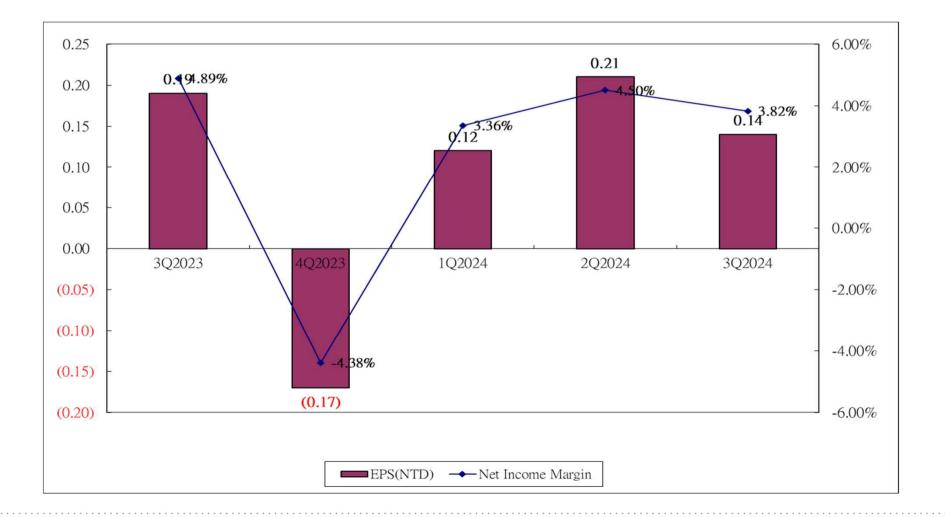
CFRevenue & Gross Margin




CF Operating Income & Operating Margin



EPS& Net Income Margin



SGE Automatic is the gateway to success





Q&A



- Spokesperson:
- Name: Tsai Ti-Yi
- Title:General Administration Department

- Tel.: (04)23598668ext. 1272
- Email: : judy@mail.ece.com.tw

