

EXCEL CELL ELECTRONIC CO., LTD.

SPECIFICATION

Edition 3

NO.

Page 1

# ECS - INDUSTRIAL CONTROL SWITCH PUSHBUTTON ( SMALL COMPACT SIZE)

## 1. FEATURES

- Detachable contact block for easy installation and removal. It can meet variety of needs and improve work efficiency.
- IP65 waterproof type. It is designed for liquid and oil prevention and enables to be used in different environment.
- Short contact unit design to save more space.
- The safety design of slide locking holder is not only for easy installation and removal, but also for prevention of inappropriate installation of contact blocks.
- In accordance with the standards of UL, cUL, CE, CCC, and TUV.

# 2. SPECIFICATIONS

- 2.1. ELECTRICAL
  - 2-1-1. Rated thermal current
  - 2-1-2. Rated insulation voltage
  - 2-1-3. Utilization category
  - 2-1-4. Minimum switching capacity [ref.]
  - 2-1-5. Dielectric strength
  - 2-1-6. Insulation resistance
  - 2-1-7. Contact resistance
- 2-2. MECHANICAL AND ENVIRONMENTAL
  - 2-2-1. Operating temperature
  - 2-2-2. Storage temperature
  - 2-2-3. Humidity
  - 2-2-4. Degree of protection
  - 2-2-5. Degree of contamination
  - 2-2-6. Vibration resistance
  - 2-2-7. Shock resistance
  - 2-2-8. Mechanical Life
  - 2-2-9. Electrical Life
  - 2-2-10. Operation Force(from 1a1b)[ref.]
  - 2-2-11. Operation travel
  - 2-2-12. Connection type
  - 2-2-13. Direct opening action

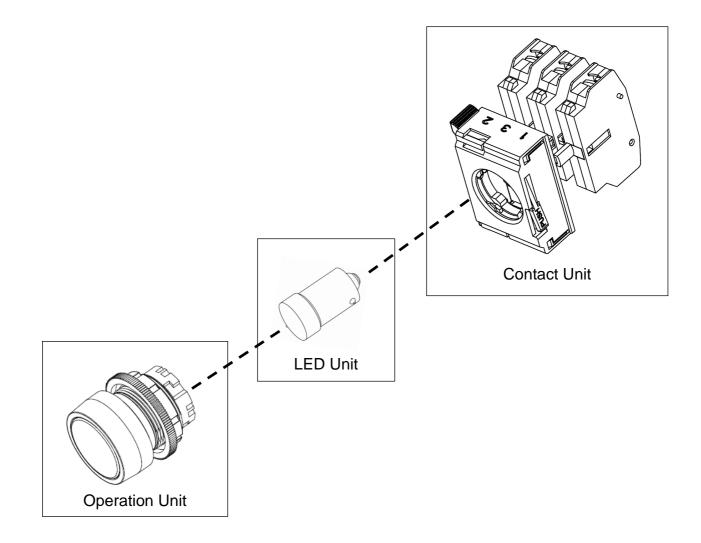
10A 650V AC-15(A600) or Ue 240V / le 3A Ue 380V / le 1.9A DC-13(P600) or Ue 250V / le 0.55A 3V DC/AC, 5mA 2500V AC, 1 min. 100MΩ min. at 500V DC 50mΩ max. (initial)

-25℃ ~ +70℃

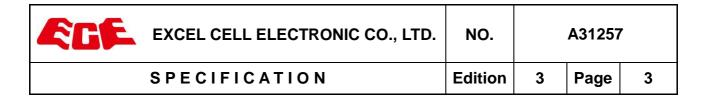
(without icing or condensation)  $-25^{\circ}$ C ~  $+55^{\circ}$ C (for illuminated type) **-40°**C ~ **+85°**C 45% ~ 85% RH IP65 (from the front of the panel) 3 (IEC 60947-5-1) 10-55Hz single amplitude 0.5mm 100 m/s<sup>2</sup>(10G)(malfunction) 1000 m/s<sup>2</sup>(100G)(destruction) 5,000,000 operations(for momentary type) frequency 3600 operations/hr 500,000 operations(for maintained type) frequency 1800 operations/hr 500,000 operations frequency 1800 operations/hr 25N (for momentary type) 15N (for maintained type) over 4 mm M3.5 screw connection Direct opening mechanism of NC contact to open the circuit $\ominus$ 

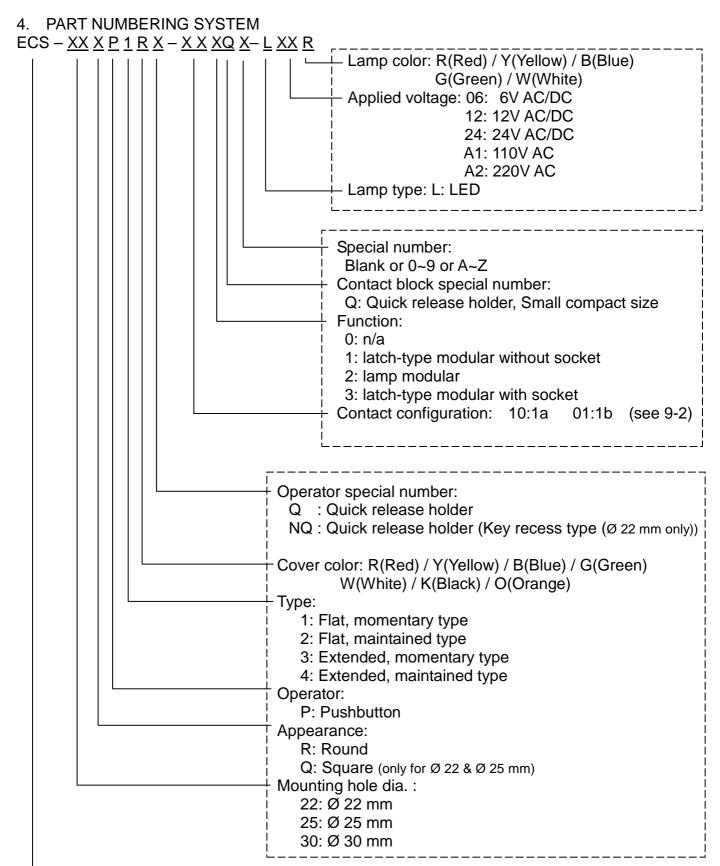
EXCEL CELL ELECTRONIC CO., LTD.		A31257		,
SPECIFICATION		3	Page	2

# 3. CONSTRUCTION



Operation unit, LED unit, and contact unit (contact blocks) can be sold separately. Please see [4.Part numbering system] for operation unit part number. For other accessories (LED lamp, contact block, etc.), please refer to accessory part in catalog.





Series: ECS: Industrial Control Switch

EXCEL CELL ELECTRONIC CO., LTD.		NO.		A31257	
S P E (	CIFICATION	Edition	3	Page	4

### 5. INSTALLATION

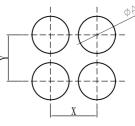
5-1. Panel thickness

- The panel thickness must be 1 to 6 mm.
- Take into consideration about the thickness of accessories (such as name plate, switch guard, etc.) while using.

### 5-2. Panel cutout

Cutout diameter and distance

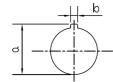
			Unit: mm
	22R / 25R	22Q / 25Q	30R
А	22.3/25.3 +0.4 - 0	22.3/25.3 <sup>+0.4</sup> - 0	30.5 <sup>+0.5</sup> - 0



Unit: mm

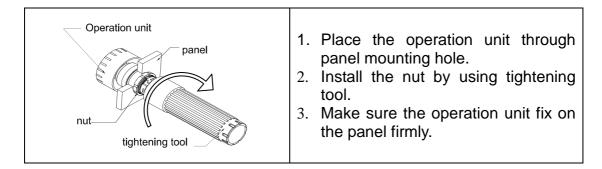
	22R / 25R	22Q / 25Q	30R	Long Lever Selector Switch Emergency Stop Switch
Х	50	50	50	50
Y	55	55	65	55

■ Key recess cutout (Ø 22mm only)

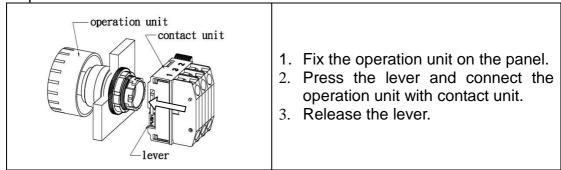


		Unit: mm
Mounting Hole(Ø)	а	b
22	24.1 <sup>+0.5</sup> - 0	3.2 <sup>+0.2</sup> - 0

Panel installation



# 5-3. Operation unit and contact unit installation



EXCEL CELL ELECTRONIC CO., LTD.			A31257	
SPECIFICATION	Edition	3	Page	5

## 5-4. Contact block installation

contact block	<ol> <li>Open the slide.</li> <li>Contact block needs to fit with holder position correctly.</li> <li>Close the slide completely.</li> <li>(If you are unable to close the slide completely,</li> </ol>
holder	please check the correctness of contact block installation.)

## 6. PACKAGING

6-1. ECS product is packed without assembly (packed by set), 10 sets per box.

- 6-2. Label information
  - (1) part number
  - (2) Lot number
  - (3) Quantity
  - (4) Tester number
  - (5) Date code
- 7. DIMENSIONS
  - 7-1. See attached drawings

- (6) QC inspection stamp
- (7) Company mark
- (8) Company name
- (9) Notice

- 8. OPTIONS
  - 8-1. Key recess type operation unit is available (Ø22mm only)
  - 8-2. Ø22mm and Ø25mm type have the same structure. Different thickness of O-rings can be ordered separately to fit into Ø22mm and Ø25mm hole in the panel.
  - 8-3. LED Specification

LED Type	BA9S-T8
Durability(reference)	Approx. 50,000 Hrs.
Voltage	Printed on the LED

8-4 For other accessories (name plate, control box, and etc.), please refer to accessory part in the catalog.

#### 9.REMARK

9-1. Safety Certification

Safery Standard	Certification
UL-508	UL / cUL , file NO. E155181
CSA C22.2 NO.14	0L7 COL, IIIE NO. E155181
EN60947-5-1	R50363071
EN60947-5-5 (Emergency Stop Switch)	R50362996
CCC GB14048.5	CQC2018010305138937

EXCEL CELL ELECTRONIC CO., LTD.	NO.		A31257	,
SPECIFICATION	Edition	3	Page	6

#### 9-2. Contact Configuration

Code	Contac	t block	without function block	with function block
Code	NO	NC	•	
10	1	0	•	•
01	0	1	•	•
11	1	1	•	•
20	2	0	•	•
02	0	2	•	•
12	1	2	•	
21	2	1	•	
30	3	0	•	
03	0	3	•	

Remark:

• The colors of contact block are the followings: 1 NO: blue, 1 NC: red

• Maximum 3 contact blocks for every contact unit.

## 9-3. CAUTION

- To prevent injury, this device must be disconnected from all power sources prior to wiring and other initiating work.
- Use tightening tool when installing the operation unit in the panel cutout. Do not use pliers and do not tighten excessively, otherwise the operation unit may be damaged.
- Make sure contact blocks are firmly fixed on contact holder during assembly. it will avoid contact blocks separated from holder during operation.

