

EXCEL CELL ELECTRONIC CO.,LTD.

2020 First Quarter Earnings Conference

May 08,2020



Agenda

- Company profile
- Applications
- 1Q2020 Financial Results
- Q&A



Company profile



Our History

1980 1990 2000 2005 2016 2020



1981

ECE founded Capital \$100,000



1983

Dip Switch Reed relay



1990

Terminal Block



1997

MOS & SSR relay



2001

Public Listed in Taiwan stock market



2004

Merged T-Top Stamping Connector



Industrial Control switch





2001

Fuse & Micro Switch



2005

Merged Goodsky Mechanical relay



2018

Merged NEOCENE Stepping motor



Corporate Products


ECE Brand / Goodsky Brand for mechanical relay











Relay

- Mos relay
- Solid State relay
- Reed relay
- Reed Sensor
- Mechanical relay

Dip Switch

- Dip switch
- Rotary switch
- Slide switch
- Micro switch

Terminal block

- Eurostyle
- Plug in
- Screwless
- High Power
- Wire to PCB
- Wire to Wire

Connector

- FPC
- Board to wire
- Board to board
- I/O & Battery
- Machine pin socket
- USB / EPJ / Others

Resettable Fuse

- Radial Leaded
- Axial Leaded
- Surface Mount

EGECorporate Products

ECE Brand / NEOCENE Brand for stepping motor



Inductor


- Inductor
- Beads
- Power choke



Stamping

Lead Frame for

- Discrete devices
- Integrated Circuit
- PhotoelectricProducts



Stamping

High precision electronic components



Stepping motor

- OD: 15~55mm
- Step Angle: 1.8~18°
- Shaft OD:1.5~6.35Ø



Industrial Control Switch

- Pushbutton type
- Selector type
- Emergency type

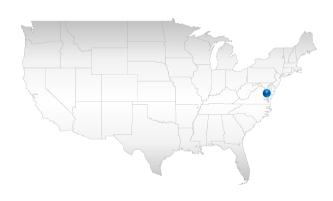


Our Location

■ Floor space







Taiwan

- Headquarter
- Factory 1 9,000 m²
- Factory 2 4,000 m²
- Factory 3 8,500 m² (27,000 m² in the future)
- Taipei office

China

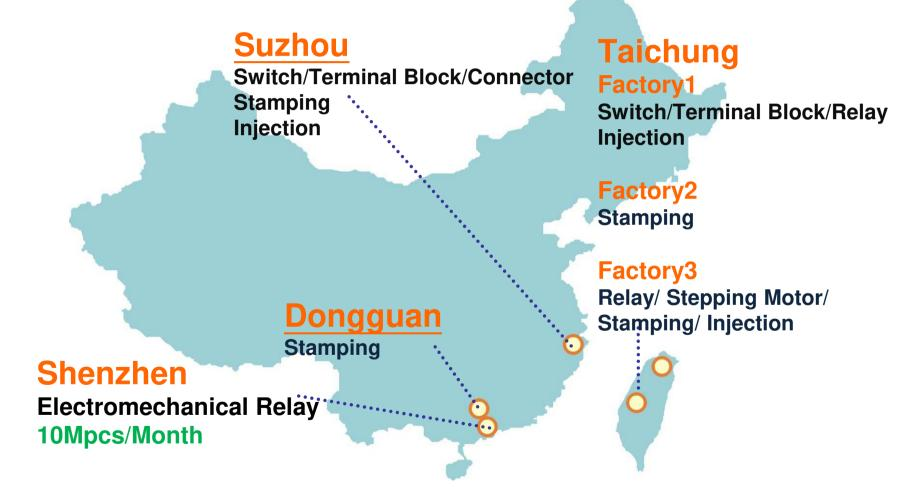
- Suzhou factory 24,700 m²
- Dongguan factory 10,000 m²
- Shenzhen factory 27,000 m²

U.S.A.

■ USA office / warehouse in NJ



Production Capabilities





Applications



Industrial Control / Instrument Equipment

Programmable Logic Controller / CNC controller



Industrial Control / Instrument Equipment

Industrial PC(Human Machine Interface) / POS system



Industrial Control / Instrument Equipment

Robot Control / Robot Arm



Consumer Electronic and Household Electronic

Smart HVAC System



Consumer Electronic and Household Electronic

Ktichen Appliance / Home Appliance Electronic



Automotive Electronic Industry

Driving Recorder & Navigation




Automotive Electronic Industry

Automobile safety / In-car Entertainment




Lead Frame of Semiconductors for Discrete CCC Devices / Integrated Circuit

 applications include signals, voltage regulation, voltage amplification, switch, and other functions.



Heat Spreader for BGA

 We have developed various types of heat spreaders upon various specifications required by market needs. We can also provide high precision heat spreaders with various plating layers to respond to different requirements of surface treatments.



Stepping motor

 application in Printer, Scanner, Multifunction printer, Label printer and Receipt printer.



1Q2020 Financial Results



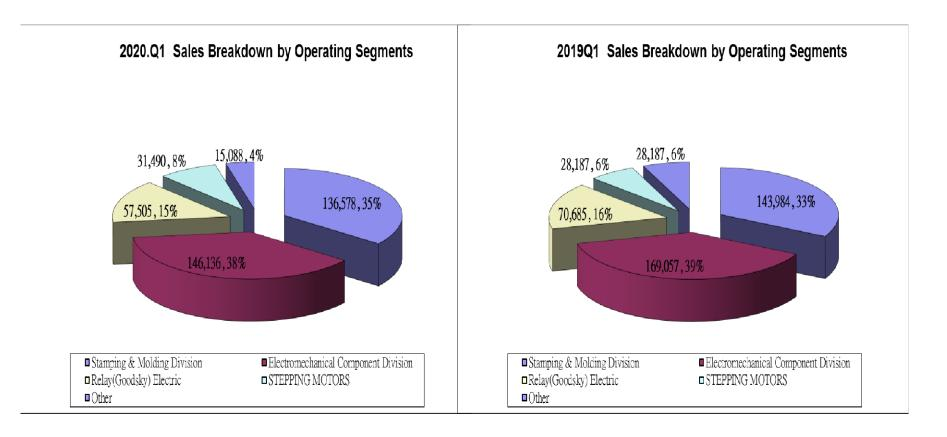
EXCEL CELL ELECTRONIC CO., LTD

Consolidated Statements of Comprehensive Income -YoY

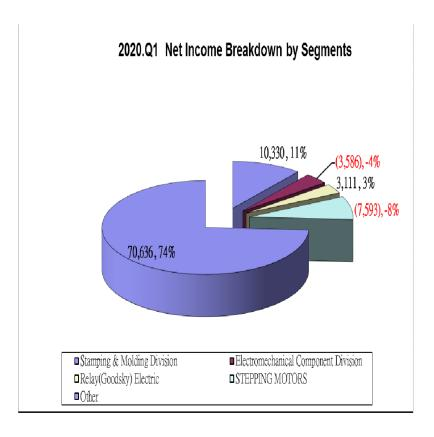
unit:NT thousands

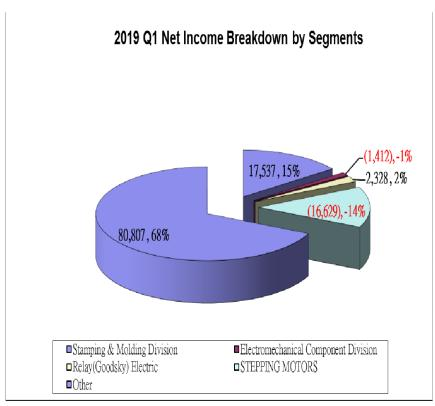
| Item | 2020 Jan~Mar | % | 2019 Jan~Mar | % | Change AMT | Change % |
|---|--------------|--------|--------------|--------|------------|----------|
| Net Operating Revenues | 386,797 | 100.00 | 451,588 | 100.00 | (64,791) | (14.3) |
| Cost of Good Sold | 308,295 | 79.70 | 361,281 | 80.00 | 52,986 | (14.7) |
| Gross Profit | 78,502 | 20.30 | 90,307 | 20.00 | (11,805) | (13.1) |
| Operating Expenses | 80,848 | 20.90 | 90,848 | 20.12 | 10,000 | (11.0) |
| Operating Income | (2,346) | (0.61) | (541) | (0.12) | (1,805) | 333.6 |
| Net Non-Operating Income and Expenses | 75,244 | 19.45 | 83,172 | 18.42 | (7,928) | (9.5) |
| Net Income before Tax | 72,898 | 18.85 | 82,631 | 18.30 | (9,733) | (11.8) |
| Income Tax Expense | 5,178 | 1.34 | 18,848 | 4.17 | 13,670 | (72.5) |
| Net Income | 67,720 | 17.51 | 63,783 | 14.12 | 3,937 | 6.2 |
| Net Income Attributable to the Stockholders of the Parent | 67,652 | | 63,663 | | 3,989 | 6.3 |
| EPS(NTD) | 0.61 | | 0.58 | | | |



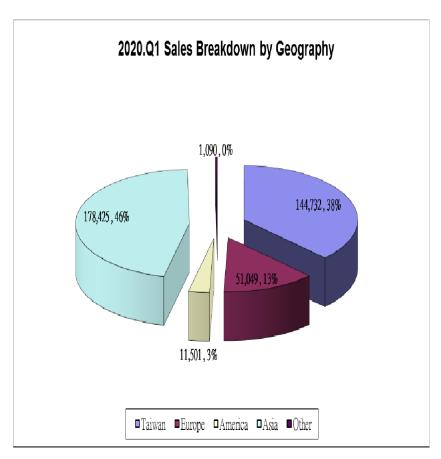


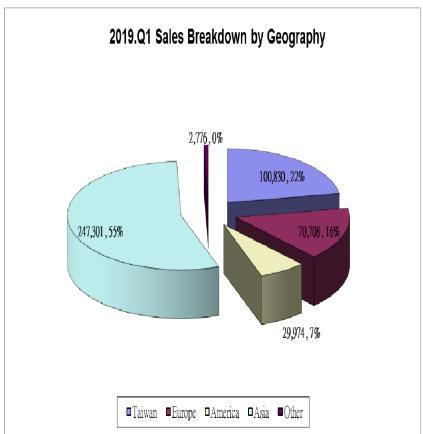




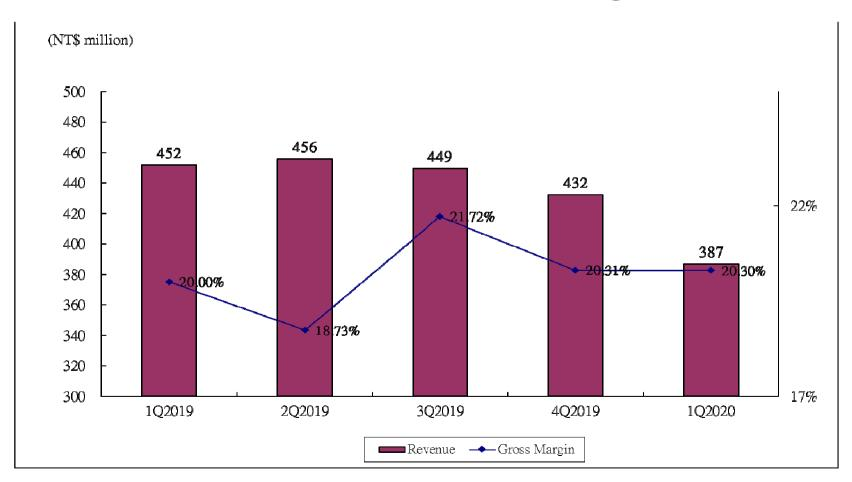




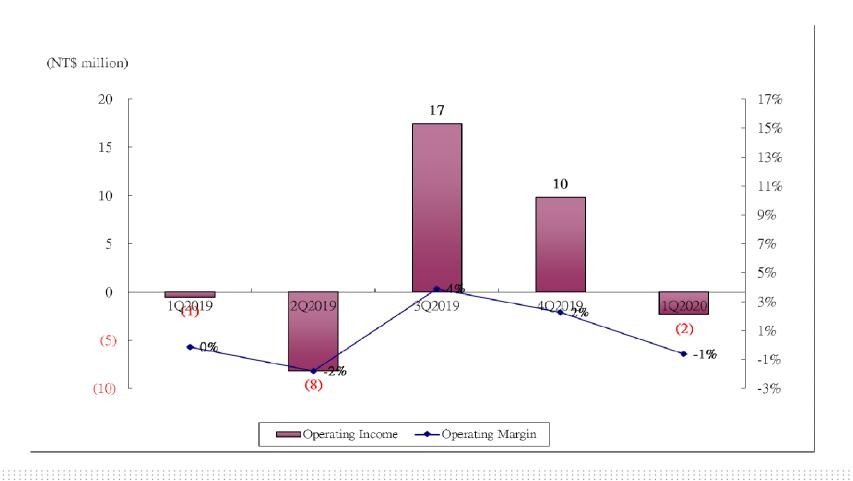




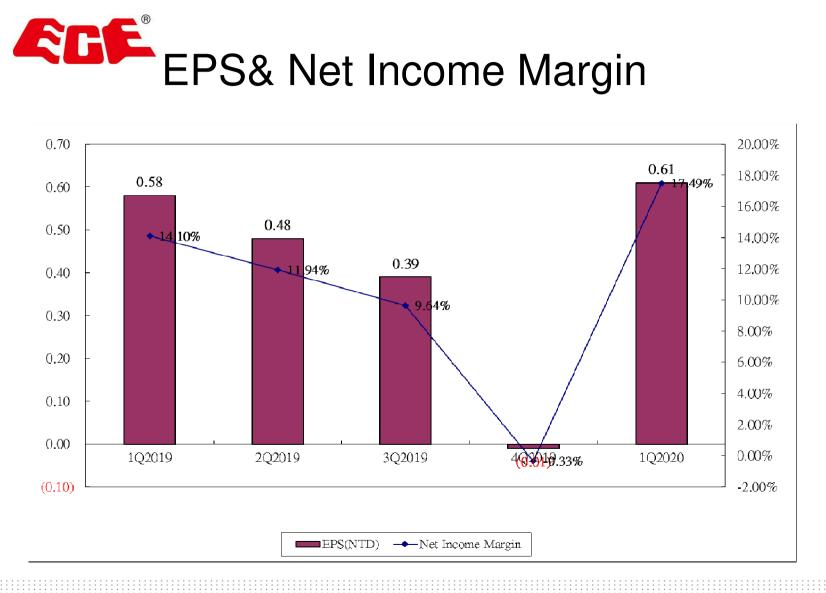
Revenue & Gross Margin



CCE Operating Income & Operating Margin








Automatic is the gateway to success









Q&A

